COINS & MEDALS: Top London auction houses in 2020

Source: Antiques Trade Gazette

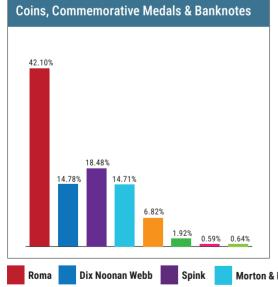
Coins, Commemorative Medals & Banknotes							
Auction	Hammer £ <i>Market Share</i>	YoY(%)	Lots	YoY(%)			
House		YoY(+/-)	Market Sh	nare YoY(+/-)			
Roma	£17,799,989 42.10%	(+81.94) (+17.74)	24,685 40.59%	(+14.68) (+7.84)			
Dix Noonan	£6,250,205	(-22.55)	15,758 25.91%	(-14.78)			
Webb	14.78%	(-5.31)		(-2.22)			
Spink	£7,815,553	(-11.85)	10,647	(-8.16)			
	18.48%	(-3.60)	17.51%	(-0.13)			
Baldwin's of	£6,218,916	(+27.96)	5,018	(-19.66)			
St James's	14.71%	(+2.61)	8.25%	(-1.25)			
Morton &	£2,881,820	(-55.03)	1,201 <i>1.97</i> %	(-59.05)			
Eden	6.82%	(-9.14)		(-2.49)			
Harmers	£812,275	(N/A)	392	(-3-21)			
	1.92%	(N/A)	0.64%	(N/A)			
Bonhams	£232,060 0.55%	(-70.47) (-1.41)	579 0.95%	(-40.06) (-0.52)			
TimeLine	£270,640	(-7.16)	2539	(-28.82)			
	0.64%	(-0.09)	4.17%	(-1.25)			
TOTALS	£42,281,498 (+5.29%)		60,819 (-7.47%)				

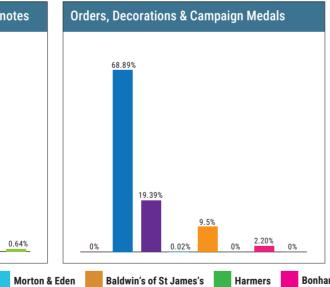
Orders, Decorations & Campaign Medals						
Auction House	Hammer £ <i>Market Share</i>	YoY(%) YoY(+/-)	Lots Market Sh	YoY(%) nare YoY(+/-)		
Roma	ZERO	(N/A)	NIL	(N/A)		
	Unc.	(N/A)	Unc.	(N/A)		
Dix Noonan	£7,357,495	(+46.47)	9145	(+18.77)		
Webb	68.89	(+4.88)	63.88%	(+0.05)		
Spink	£2,070,420	(+1.39)	4302	(+38.15)		
	19.39%	(-6.63)	30.05%	(+4.24)		
Baldwin's of	£2540	(-5.37)	33	(+73.68)		
St James's	0.02%	(+0.00)	0.23%	(+0.07)		
Morton &	£1,014,670 9.50%	(+70.87)	618	(-25.09)		
Eden		(+1.93)	4.32%	(-2.52)		
Harmers	NIL	(N/A)	NIL	(N/A)		
	N/A	(N/A)	(N/A)	(N/A)		
Bonhams	£234,575	(+25.97)	218	(-46.31)		
	2.20%	(-0.18)	1.52%	(-1.84)		
TimeLine	NIL	(N/A)	NIL	(N/A)		
	N/A	(N/A)	(N/A)	(N/A)		
TOTALS	£10,679,700 +36.08%		14,316 (+18.67%)			

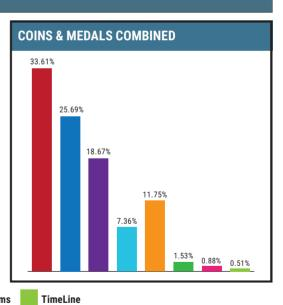
OVERALL TOTAL PER AUCTION HOUSE							
Auction	HAMMER £ Market Share	YoY(%)	LOTS	YoY(%)			
House		YoY(+/-)	Market Sha	are YoY(+/-)			
Roma	£17,779,989	(+81.94)	24,685	(+14.86)			
	33.61%	(+13.23)	32.85%	(+5.18)			
Dix Noonan	£13,607,740	(+3.93)	24,903 33.14%	(-4.92)			
Webb	25.69%	(-1.58)		(-0.52)			
Spink	£9,885,973	(-9.37)	14,949	(+1.65)			
	18.67%	(-4.05)	19.90%	(+0.99)			
Baldwin's of	£6,221,456	(+27.94)	5051 6.72%	(-19.38)			
St James's	11.75%	(+1.62)		(-1.33)			
Morton &	£3,896,490	(-44.36)	1819	(-51.60)			
Eden	7.36%	(-7.25)	2.42%	(-2.41)			
Harmers	£812,275	(N/A)	392	(N/A)			
	1.53%	(N/A)	0.52%	(N/A)			
Bonhams	£466,635 0.88%	(-52.00) (-1.93)	797 1.06%	(-41.91) (-0.70)			
TimeLine	£270,640	(-7.16)	2539	(-28.82)			
	0.51%	(-0.56)	3.38%	(-1.21)			
TOTALS	£52,961,198 +10.32%		75,135 (-3.41%)				

Numbers based on totals reported by auction houses. Figures in brackets show changes for equivalent figures for 2019. Those for cash and lot totals are measured against the previous total. Those for market change show the change against the entire market. Note: TimeLine now holds most of its auctions in Harwich, Essex, but maintains premises in Berkeley Square, London.

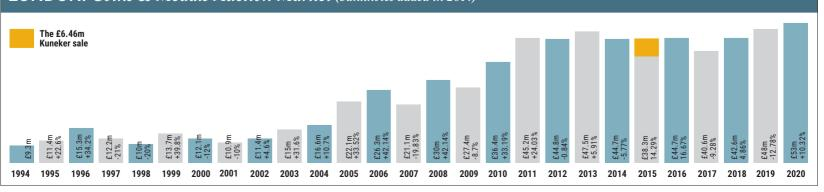
HAMMER MARKET SHARE: Across London's numismatic auctions







LONDON: Coins & Medals Auction Market (banknotes added in 2014)



12 | 20 February 2021 antiquestradegazette.com